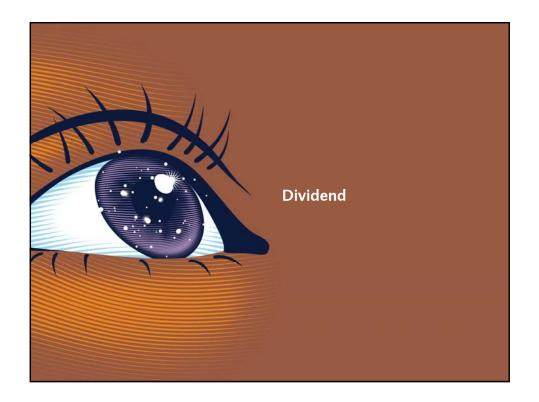
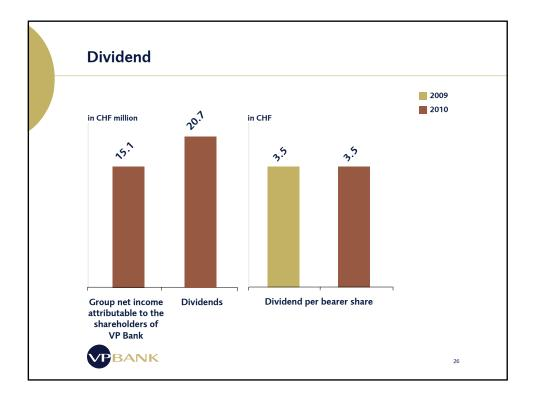
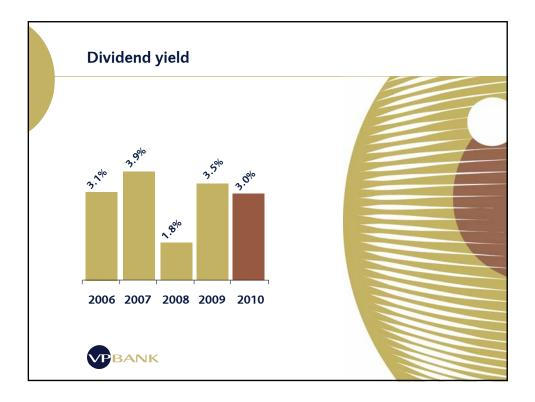
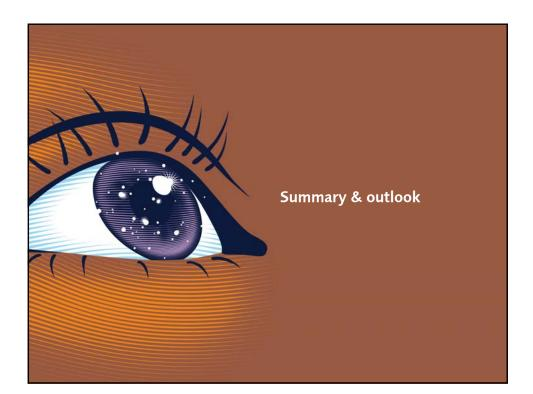


Overview of segments as of 31/12/2010					
* in CHF	Banking Liechtenstein & Regional Markets	Private Banking International	Wealth Management Solutions & Services	CFO & Corporate Center	Group
Group net result before tax*	69.5 mn	7.2 mn	–48.5 mn	–9.0 mn	19.2 mr
Client assets under management*	18.8 bn	7.7 bn	1.3 bn	0.4 bn	28.2 br
Headcount (full-time equivalents)	164.0	201.9	248.7	112.6	727.2









	31/12/2009	31/12/201
Tier 1 ratio Cost/income ratio	17.1% 59.0%	19.09 69.99
Value-at-Risk in CHF million	34.1	27.3
Group net result per bearer share CHF	9.97	2.62

